Cotto Moderno

Porcelain Stone®



Cotto Moderno

Porcelain Stone®

Revitalizing age-old craftsmanship into a look that is distinctly today, Cotto Moderno from Crossville brings forth the essence of the earth transforming raw materials into art. Bold brush strokes and undulating colors fluidly highlight unique textures across a variety of shapes and sizes for both floors and walls

For interior floors, all walls, and water lines, two 8" hexagon formats and a unique 2"x16" porcelain tiles bring visual texture to contemporary interiors. For walls only, Crossville offers an undulating 3"x10" ceramic brick that feels as if made by hand.

Available in four clay and terracotta tones, Cotto Moderno is anything but traditional. The bohemian style and artisanal make up of each unique tile bring nature's energy to your vision.



COMO3 ▶ Naranja 8" Chevron Hex



Color Palette

Available Colors & Sizes




COMO1 ▶ Blanco 8" Flat Hex



COM01 ▶ Blanco 8" Chevron Hex



COM01 ▶ Blanco 3 x 10 Undulating Wall Brick*



COMO1 ▶ Blanco 2 x 16 Flat Long Brick



COM03 ► Naranja 8" Flat Hex



COM03 ► Naranja 8" Chevron Hex



COM03 ► Naranja 2 x 16 Flat Long Brick




COM03 ► Naranja 3 x 10 Undulating Wall Brick*

Available Colors & Sizes





COMO2 ► Taupe 3 x 10 Undulating Wall Brick*



COMO2 ▶ Taupe 2 x 16 Flat Long Brick





COMO4 ► Marron 3 x 10 Undulating Wall Brick*



COMO4 ▶ Marron 2 x 16 Flat Long Brick

Specifications

Sizes (Available in all colors)



8" Flat Hex



8" Chevron Hex



2 x 16 Flat Long Brick

Sizes & Finishes Field Tile - Calibrate

Available in all colors

Nominal (in)	Actual (mm)	Thickness (mm)	Grout Joint (in)	Finish
Flat Hex 8" Diagonal	200 diag	7	3/16	Unpolished
Chevron Hex 8" Diagonal	200 diag	7	3/16	Unpolished
2 x 16 Flat Long Brick	50 x 400	8	3/16	Unpolished
3 x 10 Undulating Wall Brick*	70 x 260	7	1/16	Unpolished

All field tile is calibrated (non-rectified).

Care and Maintenance

Regular cleaning is the best way to keep Cotto Moderno tile looking good for years to come. Use clean, hot water (combined with a household cleaner for more aggressive cleaning). Rinse thoroughly and dry with a soft cloth to prevent water spots. No waxes or sealers are needed. More information regarding the care and maintenanceof Crossville products is available at CrossvilleInc.com.

Recommended Use

Cotto Moderno is recommended for interior floors, interior walls, countertops, exterior walls, pool waterlines and full linings in both residential and commercial applications. The 3×10 Undulating Wall Brick is to be only used in Interior walls in wet or dry areas. See CrossvilleInc.com for detailed installation instructions.

Product Performance	Porcelain	Ceramic	Test
Breaking Strength	>400 lbf	>150 lbf	ASTM C648
Bond Strength	>200 psi	>200 psi	ASTM C482
Thermal Shock Resistance	Unaffected	Unaffected	ASTM C650
Chemical Resistance	Resistant	Resistant	ASTM C484
Water Absorption	<0.5%	3.0% - 7.0%	ASTM C373
Scratch Hardness	7	6	Mohs Scale
Facial Dimension	±0.25%	Compliant	ASTM C499
Range of Thickness (in)	0.3	0.3	ASTM C499
Warpage - Diagonal	±0.20%	±0.30%	ASTM C485
Wedging	±0.50%	±0.40%	ASTM C502
Crazing Resistance	No Crazing	No Crazing	ASTM C424

Wet Dynamic Coefficient of Friction Range	Porcelain	Ceramic	
Unpolished	0.60 - 0.70	NA	ANSI A326.3

Shade & Texture Index

Cotto Moderno has a shade variation of V4.



This tile product is produced with a V4 variation. Random color and/or texture differences from tile to tile, so that one tile may have totally different colors and/or textures from that on other tiles. Thus, the final installation will be unique. It is recommended that the range be viewed before selection.

^{*} This ceramic tile is for wall use only.

Recommended Use

Cotto Moderno is recommended for interior floors, interior walls, countertops, exterior walls, pool waterlines and full linings in both residential and commercial applications. The 3 x 10 Undulating Wall Brick is to be only used on Interior walls in wet or dry areas. See CrossvilleInc.com for detailed installation instructions.

Care and Maintenance

Regular cleaning is the best way to keep Cotto Moderno tile looking good for years to come. Use clean, hot water (combined with a household cleaner for more aggressive cleaning). Rinse thoroughly and dry with a soft cloth. No waxes are needed. More information regarding the care and maintenance of Crossville® products is available at CrossvilleInc.com.

CrossvilleInc.com

If you want a better idea of what Crossville tile would look like in a particular room setting, simply visit our website and click on Cross-Vision. This powerful software tool allows you to visualize different types of Crossville tile. In addition, you'll find comprehensive information about Crossville's entire portfolio of products. You can also learn about the latest styles and trends from industry experts, download detailed care and maintenance instructions for our various products, or browse electronic versions of Crossville's product brochures. So whether you need information about Crossville products or tile in general, please visit us at CrossvilleInc.com. Information listed here is subject to change.

Information listed here is subject to change. Please refer to CrossvilleInc.com for the latest, most accurate information.

Crossville Sample Express

Visit the website to learn more:

CrossvilleInc.com/Products/ Cotto-Moderno

Loose Samples for Architects & Designers

Loose Tile Samples

Sizes may vary depending on product series
Max. of 4 large field tile per order

Replacement Chips for PSS Rack Max. of 5, 2 x 2 chips per color

Standard Shipping FedEx Ground

Our Warranty

Crossville Inc. guarantees that its products will meet or exceed the performance specifications outlined in ANSI A137.1 and in the performance data section of the Crossville, Inc. general product catalog. For complete details check our website at CrossvilleInc.com.

Surface Texture and Finish



Detail of the Marron Flat Hex Surface



Detail of the Marron Chevron Hex Surface



Detail of the Marron 3 x 10 Undulating Wall Tile Surface



Detail of the Marron 2 x 16 Long Brick Surface


Trade Organizations

















Cotto Moderno

Crossville, Inc.

PO Box 1168 Crossville, TN 38557

Fax E-Mail Crossc@CrossvilleInc.com Web

Phone 931.484.2110 931.456.2956

CrossvilleInc.com

