GARDEN STATE TILE Together We Can Design For Life

SANDS









SANDS

The seductive power of Sands... warm tones blend with sensational shading to create sophisticated finishes.

Three colours, selected graphics and elegant veins, make it perfect for residential and commercial interior designs.


Natural surfaces: unreflected light brings a soft glow to the room ...fingers and eyes find it irresistible. Semipolished surfaces: elegant texture and differences between one piece and the other heighten the recall to natural stones.

Sands, a multisizes and multigraphics project, can be fixed with very small joints due both to the rectified edges and to the conic shaped edges (TR), enhancing large living spaces and intensifying their beauty and elegance thanks to the deep sensation of visual continuity.











Sands White 60,4x121 RET






Sands White 30x60,5 BTR + 10x30



Sands Ivory 120x120 LUX RET **素** 10 mm





Sands Ivory 60,4x 60,4 LAP RET










Sands Grey 120x120 LUX RET ₹ 10 mm 120x240 LUX RET ₹ 6 mm









Sands Grey 60,4x60,4 RET



Sands Grey 60,4x121 RET + 10x30







made in Italy 100%

			60,4X60,4 60,4X60,4 (a.24°X24°) (24°X24°) (24°
	120X120 (48°X48°) RET WHITE IVORY GREY	120X120 (48°X48°) LUX RET ● WHITE IVORY GREY	
120X240 (48"X96") LUX RET ⑤ WHITE GREY VORY 120X240 (48"X96") RET WHITE GREY 46 MM WHITE GREY VORY	60,4X121 (24°X48°) RET WHITE IVORY GREY 60X120 (24°X48)° LUX RET(IVORY GREY	•	10X30 (4°X12°) RET H WHITE IVORY GREY
BATTISCOPA 7,5X30 (3°X12°) WHITE GREY VORY		30,1X60,4 (*12X24*) LAP RET (•) IVORY GREY	
MOSAICO 5X5 (2"X2") OFOGLIO 30X30 (12"X12") WHITE	GRADINO 30X60 WHITE IVORY	7.5 (12*X24*) * O	ANG. GRADINO 30X30 (12*X24*) * WHITE GREY

IVORY GREY

GENERAL INFORMATIONS

- · Coloured body glazed porcelain tiles. Rectified edges and BTR edges. Natural surfaces and semipolished surfaces.
- - The polish finish can vary on its surface in brilliance and satin finish, due to the characteristics of its working process and they cannot constitute the reason for a claim. We advice to use any actions in order to maintain the aesthetical characteristics of the product.
- · All sizes are nominal. The conversions into inches are approximate and rounded off.
- - The boxes contain the item with different shade variegations, veins and structures with direction. When you lay down the tiles, in order to obtain the best blend of the colours, we advice you to take the tiles alternatively from different boxes and lay down orthogonally one to the other.
- For the rectangular sizes we suggest an installation pattern at a maximum of 1/4 of the entire lenght.
- - Conic reversed edges: when you lay down it is suggested to use grouts of 3 to 5 mm in composition, in single size at least 2 mm.
- - Rectified edges: when you lay down single and multi sizes it is suggested to use grouts of at least 2 mm.
- - We reserve the right to modify and/or remove the sizes, the calibers, the thickness and the graphics anytime, with no obli-gation of a further notice in writing.
- - The shades of the samples are purely representative of the item itself so the shades variation and the surfaces variations cannot constitute the reason for a claim.

Items LUX, SATIN and SEMIPOLISHED: The polishing, honing, and semipolishing processes, carried out to enhance the aesthetical aspect of the products, highlight the brightness of the surface, the heterogeneity and the porosity of the matter: these characteristics are typical and present both in natural stones and in porcelain gres. We therefore recommend the use of all precautions (doormats / carpets for cleaning shoes, cleaning during laying and ordinary cleaning with neutral Ph products, etc....) in order to safeguard as much as possible the shine and reduce as much as possible eventual scratches and / or stains of the surface of the products. We advise against the use of the aforementioned products in medium and high traffic areas.

SYMBOLOGY

BTR: bordi a trapezio rovesciato - *conic reversed edges* RET: rettificato - *rectified* * *on request*

) item on net

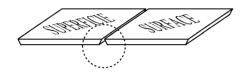
LAP: lappato -

cut item

semipolished

tile with glued torello (on request only). For external use it's necessary to adopt all precautions for a perfect tile according to usage and regulations in force.





The tiles are produced with a particular system in order to obtain reversed conic edges. The original characteristic of the side of the tile, produced with the reversed conic edges enables the installation with very small joints (at least 2 mm) and gives to the surface a sensation of continuity.

To avoid possible chips it is recommended to pay the maximum attention and not to place the tiles vertically without their original packing.

TECHNICAL CHARACTERISTICS

Natural and semipolished surface											Natural surface		
Thickness	Hardness of the surface	Water absorption	Modulus of rupture	Resistance to surface abrasion		Resistance to thermal shock	Crazing resistance	Emission Lead Cadmium	Electrical Conductivity	Frost resistance	Dynamic coefficient of friction	Chemical resistance	Slip resistance
	E.N. 101	ISO 10545-3	ISO 10545-4	ISO 10545-7		ISO 10545-9	ISO 10545-11	ISO 10545-15	UNI E.N. 1745	ISO 10545-12	ANSI A.137	ISO 10545-13	DIN 51130 DIN 51097
*				Ø PEI		[] ↑↓		Pb/Cd	СТ	*	<u>大</u>	Luci	五
10 mm	MOHS 5	< 0,5 % BIa	43 N/mm2	Natural 5	Semipolished -	Guaranteed	Guaranteed	Pb < 0,1 Cd < 0,01	0,675 < CT < 0,715 W/mk	Guaranteed	> 0,4 2	GA (V) GLA (V) GHA (V)	R10 A
6 mm	4	< 0,5 % BIa	43 N/mm2	-		Guaranteed	Guaranteed	Pb < 0,1 Cd < 0,01	0,675 < CT < 0,715 W/mk	Guaranteed	-		-







OUR SHOWROOMS

NEW JERSEY

Dover

Princeton

Roselle Park

Wall

West Berlin

PENNSYLVANIA

Bethlehem

Lancaster

Philadelphia

Warminster

SOUTH CAROLINA

Charleston

Columbia

GEORGIA

Savannah









